

#### **Grants Innovation Exchange Session**

"Smarter Use of Audit Data to Drive Change"

Gary McKeon Director, Audit Liaison Office Office of Policy and Program Analysis Federal Emergency Management Agency

July 25, 2019



- Welcome
- Speaker Introduction
- Innovation Exchange
- Results-Oriented Accountability for Grants Cross Agency Priority Goal
- **Q&A**
- Stay Informed





#### **Speaker:** Gary McKeon

PRESIDENT'S

MANAGEMENT AGENDA

Gary joined OPPA in November 2012 as the Director of the Audit Liaison Office (ALO). ALO provides oversight, monitoring, and coordination of the Department's responses on audits, inspections, and reviews, primarily by the DHS Office of Inspector General (OIG) and Government Accountability Office (GAO). ALO assists in the implementation of the OMB Circular A-50 Requirements, promotes long-term viability of Federal Emergency Management Agency (FEMA) by facilitating transparency of the Agency to the Department of Homeland Security Secretary (DHS) and the Congress in accordance with law. The Audit follow-up is an integral part of good management and is a shared responsibility of agency management officials and auditors. Corrective action taken by management on resolved findings and recommendations is essential to improving the effectiveness and efficiency of Government operations.

Prior to becoming Director, Gary was ICE PMO Branch Chief, where he coordinated projects and programs to address high-visibility and mission-critical financial and program performance deficiencies, develop sustainable solutions, and report the status of OCFO and related program operations. Gary has more than 30 years of diverse experience in Business, Construction, Project Management, and Business Process reengineering and military background. Gary is a former Naval Intelligence Officer, Business Entrepreneur and holds a bachelor's degree in Business Administration from Hofstra University and a Management Certificate from University of Virginia (Darden School). Additionally, Mr. McKeon is certified in Project Management Principles (PMP), Risk Management (RSM), and holds a Green Belt in Six Sigma.



# **Smarter Use of Audit Data to Drive Change**

### The Truth, the Whole Truth and Nothing but the Truth about Audit Data



#### **Today's Topic:**

How FEMA's Audit Liaison Office standardized processes, executed data preparation, and developed its staff in order to deploy business intelligence dashboards that aggregate grant audit data across the entire agency.



# Getting to the Truth using Audit Data

**Disaster Grant Audits: the Truth, the Whole Truth & Nothing but the Truth** 





## **Discussion Areas**

### Audit Liaison Office (ALO) Approach: Getting to The Truth



Vision & Capability Model

Crawl, Walk, Run Strategy

Analytics in Action

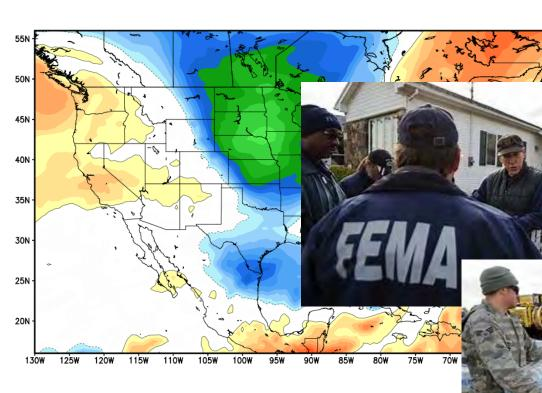


## November 2012

#### Hurricane Sandy: Formed 10/22/2012, Dissipated 11/2/2012

NCEP GFS 500 hPa Temperature Normalized Anomalies Init: 00Z280CT2012 -- [0] hr --> Valid Sun 00Z280CT2012

Min: -2.6 | Max: 4.8



Units are sigmas or standard deviations from climatology GFS 720x361 0.5°x0.5° Forecast Grid | Climatology 1981—2010 NCEP CFSR Reanalysis





## Where We Were...

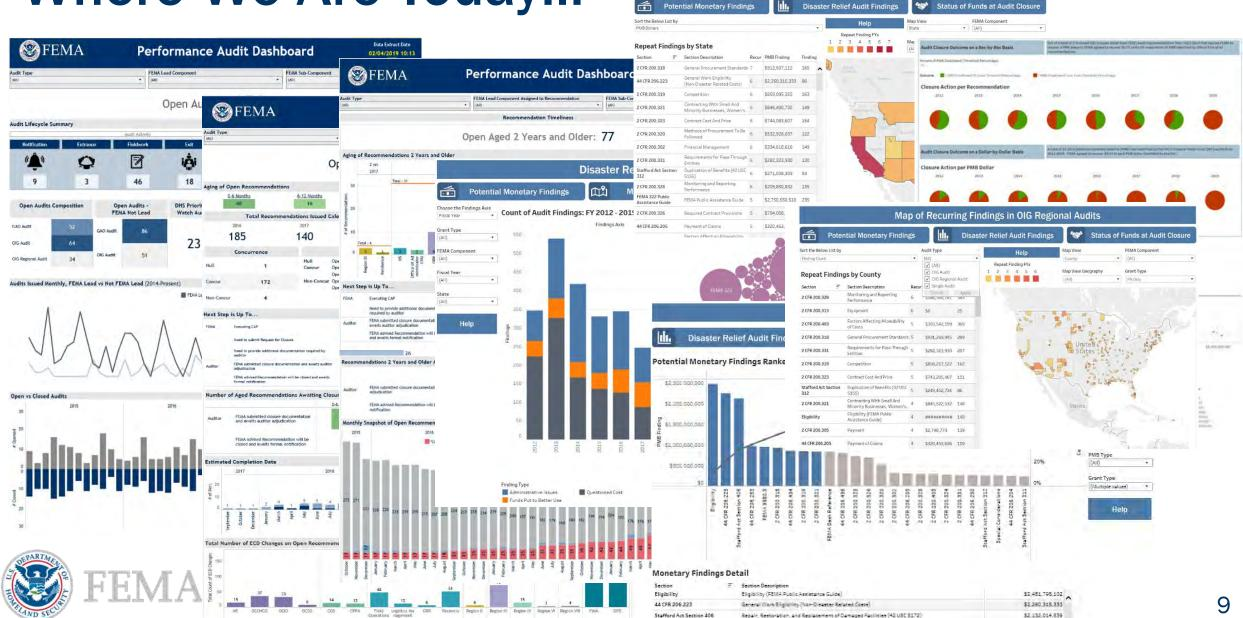
#### **Unstructured and Fragmented Audit Data Everywhere**





FEMA

## Where We Are Today...



44 CFR 206.253

Map of Recurring Findings in OIG Regional Audits

Insurance Requirements for Facilities Damaged by Disasters Other Than Flood

3877,366.329

## **1. Start with Vision and Capability Assessment**







# Vision: ALO Wheel of Compliance

Vision & Capability Model

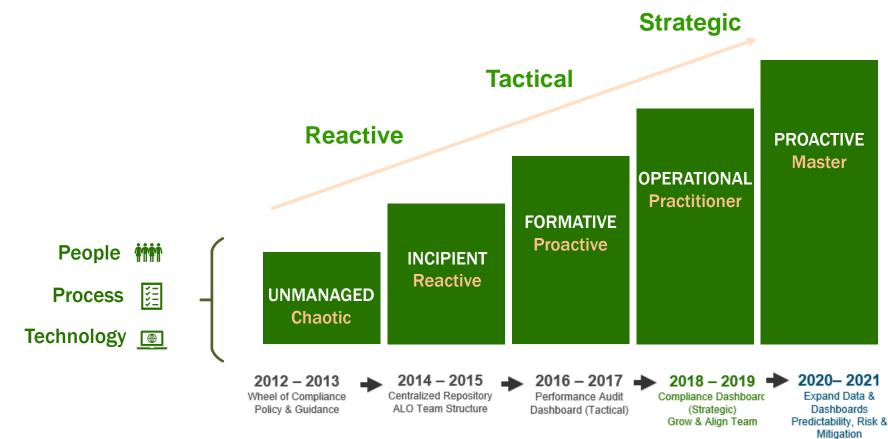
### **Iterative Approach**



## **Capabilities Assessment**



#### Assess Where Are You on the Continuum & Address Key Gaps





# **Step 2: Align with Drivers for Change**

### **External & Internal**



1

Vision & Capability Model

## Step 3: Develop a "Stepped" Execution Strategy





First you crawl...

Then you walk... Then you run...







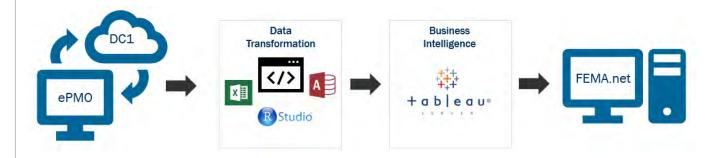
### **1. Create a Single Source of Truth**

#### System of Record for Performance Audits



Established a single source for Performance Audit Information for the Agency by leveraging DHS's System of Record (ePMO)

#### **Transformation Tools & Tableau Server**



Increased efficiencies by reducing duplication, reduced level of effort and eliminating need for static reporting



## Crawl



### 2. Tactical Dashboard Focused on Performance Audits (GAO & OIG)

### Audit and Recommendation Tracking:

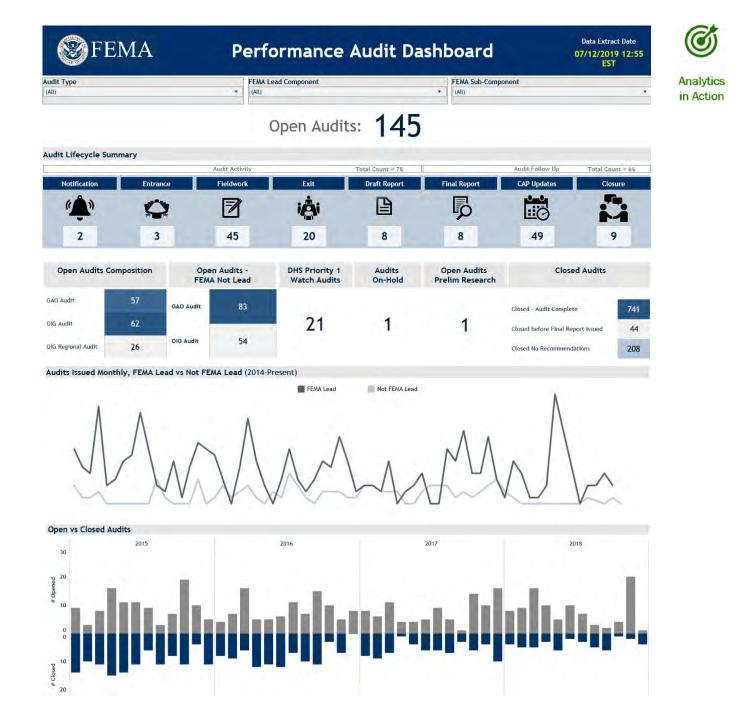
- Provides agency-wide visibility to upcoming and past due Audit Follow-Up items
- Used by Audit Community and Senior Leadership for Monitoring and Reporting



F	EMA	Per	forman	ce Audit	Data Extract Data 04/29/2019 08: EST						
Audit Type (All)											
FEMA Lead Compo (All)	onent •	FEMA Lead Component Assigned to Recommendation (All)									
FEMA Sub-Component (All) •		FEMA Sub-Component Assigned to Recommendation (AII)									
Ор	en Audits			Open Ree	commen	dations					
	143			1	80						
DHS Measures		DHS Measures									
Lette	er Timeliness	Recommendat	ion Resolution	Recommendati	ion Respor	nsiveness	Recommendation Timeliness				
60 / 9	90 Day Letters	6 Month Resolutions		90 Day / Corrective Action Plan (CAP) Updates			Recommendations 2 Years and Older				
<u>Audit Type</u> GAO Audit	Past Due Due In 90	Audit Type GAO Audit	Past Due	<u>Audit Type</u> GAO Audit	Past Due	<u>Due In 30</u> 8	Recommendation Age 2yr Approaching 2 Years	<u># Recs</u>			
OIG Audit	3	OIG Audit	3	OIG Audit	5	15	24-36 Months 36-48 Months	30 23			
OIG Regional Aud	it	OIG Regional Audit	2	OIG Regional Audit		6	48+ Months	21			
		-11	Compliance Da	shboard - DRF Au	dits						
	Link to GAO Reports		and a second second second	aail the Audit Liaison Offi nalytics@fema.dhs.gov	Link to ePMO						
	Link to OIG Reports	Link to ALO Usage Stats					Link to ALO				

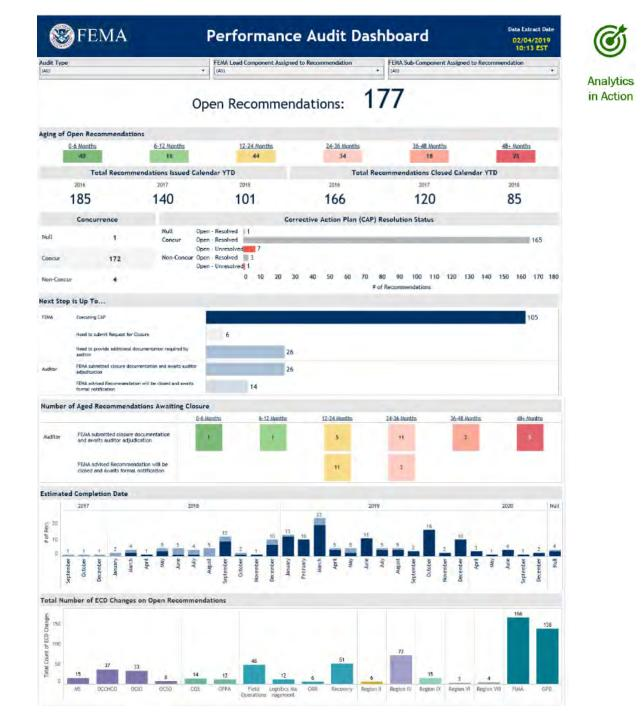
### Open Audits: Audit Lifecycle Activity Tracking and Trends

- Visibility to audit inventory and lifecycle activity
- Year-over-year trending
- Open vs. Closed Backlog



### **Open Recommendations: Tracking and Trends**

- Aging of Recommendations
- Next Steps and Recommendations Awaiting Closure
- Planned Corrective Action Completion Dates and Number of Revised Dates





### Aged Recommendations Greater than 2 Years: Tracking and Trends

- Aging Detail by Program/Region
- Next Steps and Recommendations Awaiting Closure
- Open Aged Recs Over Time





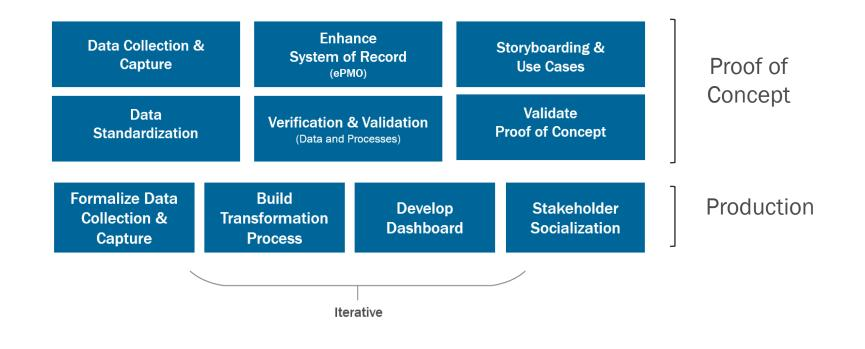




### **1. Strategic Dashboard focused on Compliance Data**

#### **Objective:**

Capture Questioned Costs and Compliance Data from Unstructured Data (OIG Reports & Other Audit Artifacts)
 Surface Recurring Compliance Issues Geographically by Region, State, and County





### **Fast Walk**

### 2. Incorporate Single Audits (A-133)

#### **Objective:**

Capture Questioned Costs and Compliance Data from the <u>FAC & Unstructured Single Audit Data</u>
 Surface Recurring Compliance Issues Geographically by Region, State, and County

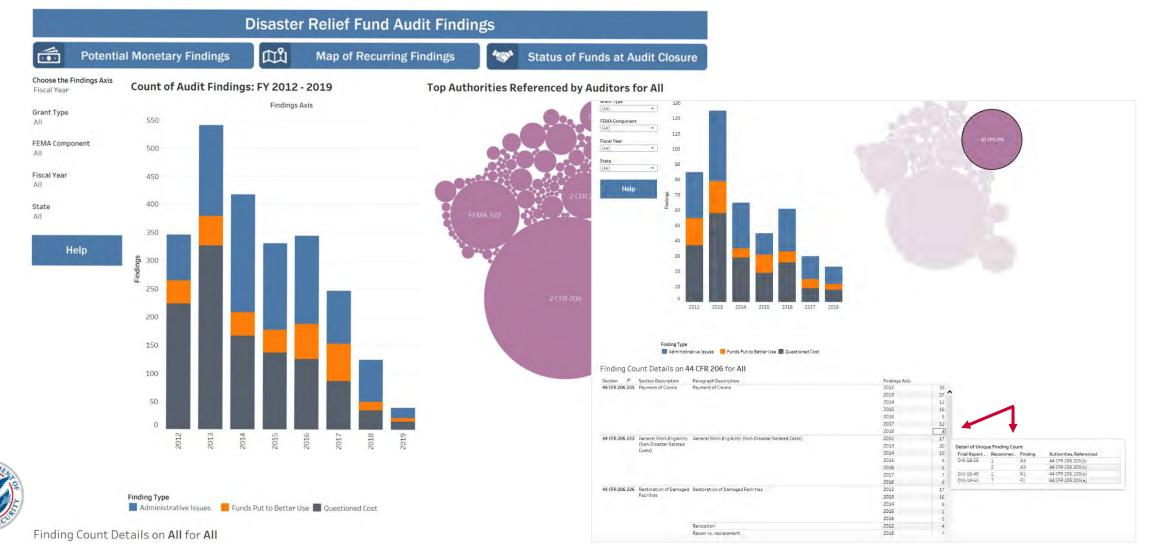
	Clea FAC Data & Sing	<b>lection &amp;</b> nsing gle Audit Reports R-Studio	Da Standard Transfo <sub>Using F</sub>		
Verification & (Data and F		Storyboa Use C		System o	ance of Record <sup>MO)</sup>

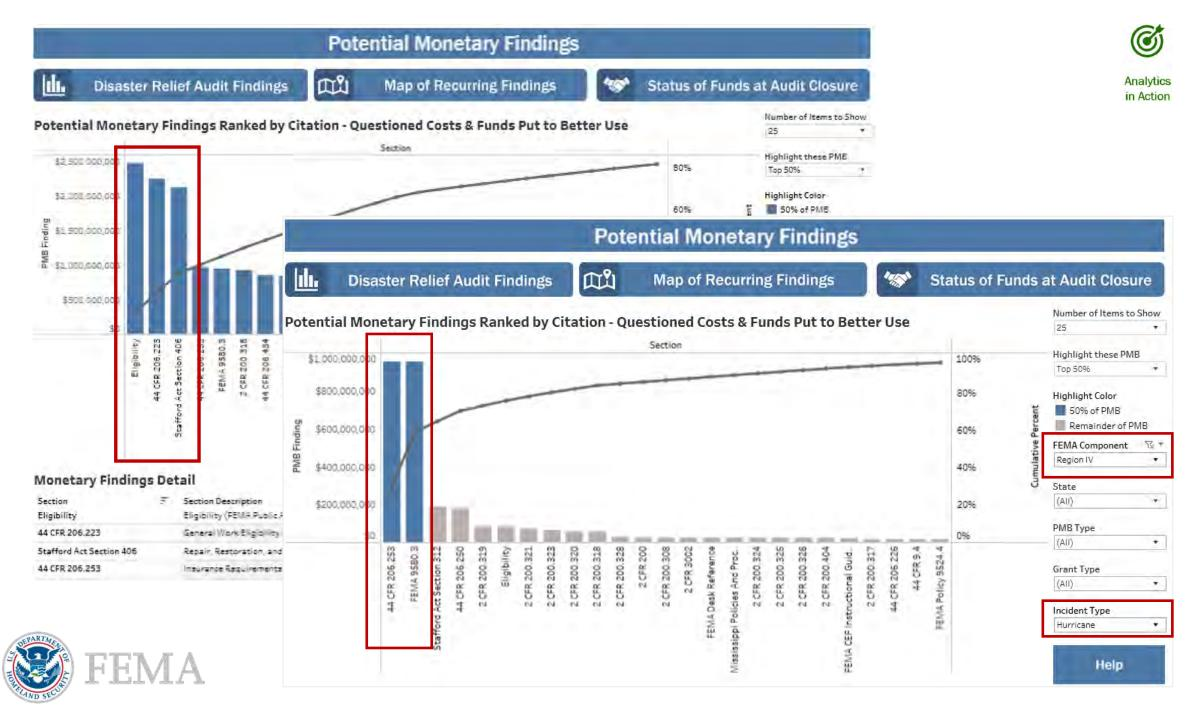


### **Fast Walk**



#### **3. Compliance Dashboard**



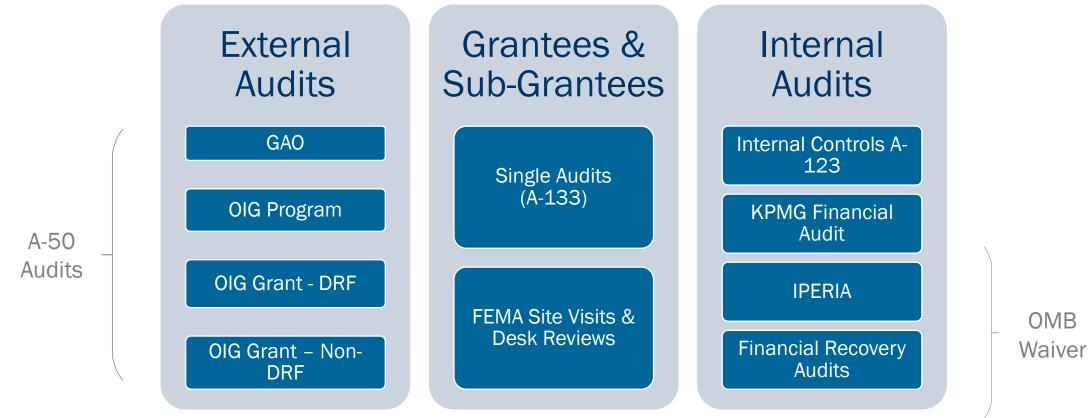


0000			-5 minut	Ba III Old III	egional Audit			шар	or neou	ing main	gs in OIG Regi	undi ridanto		
	ential Monetary Findings		Disaster R	elief Audit Findi		atus of Funds at Audit Closure	Potent	ial Monetary Findings	<u>u.</u>	Disaster Re	elief Audit Findings	Stat	tus of Funds at Aud	it Closure
Sort the Below List by PMB Dollars	y Y		•	Help	Map View State	FEMA Component (All)	Sort the Below List by		Audit Type		Help	Map View	FEMA Component	A
Roport Findi	nac by State		1	Repeat Finding FYs 2 3 4 5 6	7 Map View Geograp		Finding Count		(All)	•	Repeat Finding FYs	State	<ul> <li>(All)</li> </ul>	•
Section		cur PMB Finding	Finding		(IIA)	Any Type	Repeat Findings	by State		1	2 3 4 5 6 7 8		Grant Type	
2 CFR 200.318	General Procurement Standards 7		165 .						cur PMB Finding	Findings		(All)	Any Type	•
44 CFR 206.223	General Work Eligibility (Non-Disaster Related Costs) 6	\$2,260,315,333	86			1060	2 CER 200 328	Monitoring and Reporting						
2 CFR 200.319	Competition 6	\$859,095,322	163					Performance Factors Affecting Allowability			4		-	
2 CFR 200.321	Contracting With Small And Minority Businesses, Women's 6	\$846,400,732	149	-3		the second		of Costs	\$305,974,50	-	Hard Carl		1 And	A tare
2 CFR 200.323	Contract Cost And Price 6	\$744,083,607	154	mi	Sauth	And And	·	General Procurement Standards 7	\$932,148,19	5 330				The second second
2 CFR 200.320	Methods of Procurement To Be Followed 6	\$532,928,037	122		William Dakats	- 12 - a		Requirements for Pass-Through 6 Entities	\$282,323,93	0 251 🕨		and and a second	There	A ANTIN
2 CFR 200.302	Financial Management 6	\$334,618,616	149	. neres	8		2 CFR 200.319	Competition 6	\$859,095,32	2 163			10170	Marchalo Po. Princip Anton
2 CFR 200.331	Requirements for Pass-Through 6 Entities	\$282,323,930	130				2 CFR 200.323	Contract Cost And Price 6	\$744,083,60	7 154		-	1 2 3	( annuart) cair
Stafford Act Section 312	Duplication of Benefits (42 USC 5155)	\$271,008,303	93		5	Lington Lington		Financial Management 6					ATO.	Allergitum
2 CFR 200.328	Monitoring and Reporting 6 Performance 6	\$209,850,832	135		2	Samphar Estimate		Contracting With Small And				You I	the second	B/militanik Con
FEMA 322 Public Assistance Guide	FEMA Public Assistance Guide 5	\$2,750,550,510	235				2 CFR 200.321	Minority Businesses, Women's b	\$846,400,73	2 149				
2 CFR 200.326	Required Contract Provisions 5	\$704,008,103	106		Mexico	7	2 GFR 200.320	Methods of Procurement To Be 6 Followed	\$532,928,03	7 122				
44 CFR 206.205	Payment of Claims 5	\$320,453,636	119					Duplication of Benefits (42 USC 6 5155)	\$271,008,30	3 93		Mexico		
	Factors Affecting					21	44 CED 206 222	Seneral Work Eligibility Non-Disaster Related Co						
ort the Below List b	lential monet	rform	anco	e Audi	ts Only	FEMA Component		Period of Performance	Perfc	ormanc	e Audits	& Sing	le Audits	
ort the Below List b Finding Count	lential monet	OIG Audit	1	2 3 4 5 6	Map View Geogr	FEMA Component (AII) aphy Grant Type	re				e Audits saster Relief Audi			Funds at Audit (
ort the Below List b Finding Count Repeat Findi	by ings by County	♥ OlG Audit ♥ OlG Regiona ecur ♥ Single Audit	Audit 1			FEMA Component	re • • Po	tential Monetary Fil	ndings	Di:	saster Relief Audi	t Findings	Status of	Funds at Audit (
ort the Below List b Ending Count Repeat Findi Section F 2 CFR 200.328	ings by County	OIG Audit     OIG Regiona ecur     Single Audit     Cantel	Audit Apply	2 3 4 5 6	Map View Geogr	FEMA Component (AII) aphy Grant Type	re	tential Monetary Fil	ndings	dit Type	saster Relief Audi	t Findings	Status of	
ort the Below List b Ending Count Repeat Findi Section F 2 CFR 200.328 2 CFR 200.313	by ings by County Section Description Monitoring and Reporting Performance Equipment Croten Microne Alleues Illin	<ul> <li>✓ OIG Audit</li> <li>✓ OIG Audit</li> <li>✓ OIG Regiona</li> <li>✓ Single Audit</li> <li>Content</li> <li>✓ Single Audit</li> </ul>	Audit Apply 3897 25	2 3 4 5 6	Map View Geogr	FEMA Component (AII) aphy Grant Type	re PC Sort the Below List Finding Count	tential Monetary Fir	ndings Au	dit Type	saster Relief Audi Hel	t Findings	ap View Status of	Funds at Audit ( FEMA Component (AII)
ort the Below List b Anding Count Repeat Findi Section F 2 CFR 200.328 2 CFR 200.313 2 CFR 200.403	ings by County  Section Description  Monitoring and Reporting  Performance  Equipment  G  Factors Affecting Allowability  of Costs	(✓ OIG Audit     (✓ OIG Audit     (✓ OIG Regiona      (✓ OIG Regiona     (✓ OIG Regiona     (✓ OIG Reg	1 Audit 369 25 369	2 3 4 5 6	Map View Geogr	FEMA Component (AII) aphy Grant Type	re PC Sort the Below List Finding Count	tential Monetary Fil	ndings Au	dit Type	saster Relief Audi	t Findings	ap View Seography	Funds at Audit (
ert the Below List b Anding Count Repeat Findi Section F 2 CFR 200.328 2 CFR 200.313 2 CFR 200.403 2 CFR 200.318	by ings by County Section Description R Monitoring and Reporting 6 Performance 6 Equipment 6 Factors Affecting Allowability 5 of Costs General Procurement Standards 5	<ul> <li>✓ OriG Audit</li> <li>✓ OriG Regional</li> <li>✓ OriG Regional</li> <li>✓ Single Audit</li> <li>✓ Single Audit<!--</td--><td>Audit 4 Apply 383 25 369 289</td><td>2 3 4 5 6</td><td>Map View Geogr</td><td>FEMA Component (AII) aphy Grant Type</td><td>re PC Sort the Below List Finding Count</td><td>tential Monetary Fil <sup>ny</sup> lings by County ≓ Section Description</td><td>ndings Au • [#</td><td>dit Type</td><td>saster Relief Audit Hel Repeat Finding F 1 2 3 4</td><td>t Findings</td><td>ap View Geography</td><td>Funds at Audit ( FEMA Component (An) Grant Type</td></li></ul>	Audit 4 Apply 383 25 369 289	2 3 4 5 6	Map View Geogr	FEMA Component (AII) aphy Grant Type	re PC Sort the Below List Finding Count	tential Monetary Fil <sup>ny</sup> lings by County ≓ Section Description	ndings Au • [#	dit Type	saster Relief Audit Hel Repeat Finding F 1 2 3 4	t Findings	ap View Geography	Funds at Audit ( FEMA Component (An) Grant Type
ort the Below List b Hinding Count Repeat Findii Section F 2 CFR 200.328 2 CFR 200.313 2 CFR 200.318 2 CFR 200.318 2 CFR 200.331	Section Description     Section Description     Section Description     Monitoring and Reporting     Performance     Sections Affocting Allowability     Sections Affocting Allowability     Sections Affocting Allowability     Sections     General Procurement Standards     Sequirements for Pass-Through     Sentitias	<ul> <li>✓ OIG Audit</li> <li>✓ OIG Regiona</li> <li>✓ OIG Regiona</li> <li>✓ OIG Regiona</li> <li>✓ OIG Regiona</li> <li>✓ Single Audit</li> <li>✓ Single Audit</li> <li>✓ Sonset</li> <li>✓ Sonset</li></ul>	Audit Apply 369 25 369 289 207	2 3 4 5 6	Map View Geogr	FEMA Component (AII) aphy Grant Type	re Sort the Below List Finding Count Repeat Find	tential Monetary Fi	Au Au • (4 Recur 1	udit Type	saster Relief Audit Repeat Finding F 1 2 3 4	t Findings	ap View Geography	Funds at Audit ( FEMA Component (An) Grant Type
ert the Below List b Andring Count Repeat Findi section ₹ c CFR 200.328 c CFR 200.313 c CFR 200.313 c CFR 200.313 c CFR 200.313 c CFR 200.313	ings by County Section Description Section Des	V OriG Audit V OriG Audit V OriG Regiona static seator static seator sta	1 Audit: Apply 2897 269 269 269 269 269 269 269 269 269 269	2 3 4 5 6	Map View Geogr	FEMA Component (AII) aphy Grant Type	re Sort the Below List Finding Count Repeat Find Section	tential Monetary Fir y lings by County Section Description Monitoring and Reporting	Au Au Au Recur 1 6	Idit Type Idit Type Mij PMB Finding Findir	saster Relief Audi Hel Repeat Finding F 1 2 3 4	t Findings	ap View Geography	Funds at Audit ( FEMA Component (An) Grant Type
For the Below Ust b           Ending Count           Repeat Findi           Section         7           2 CFR 200.328           2 CFR 200.333           2 CFR 200.403           2 CFR 200.318           2 CFR 200.323	ings by County Section Description Requirements General Procurement Standards 5 Requirements for Pass Through Entities Competition Sector Affecting Allowability Sector Standards 5 Sector Pass Through Sector Secto	CO G G Audit     V OlG Audit     V OlG Audit     V OlG Regiona     Single Audit     Danset     Single Audit     Danset     Single Single Audit     Danset     Single Single Audit     Danset     Single Single Single     Single Single Single Single     Single Single Single Single     Single Single Single Single Single Single Single     Single Si	A Judit August 1 August 25 369 269 269 269 269 269 269 269 2	2 3 4 5 6	Map View Geogr	FEMA Component (AII) aphy Grant Type	re Sort the Below List Finding Count Repeat Find Section 2 CFR 200 313	tential Monetary Fil y lings by County Section Description Monitoring and Reporting Performance	Au Au Recur 1 6 5	Image: Non-Section of Control         Disconsistent of Control           Indit Type         Nin           PMB Finding         Finding           Finding         Finding           S216,235,488         575           S0         48	saster Relief Audit Repeat Finding F 1 2 3 4	t Findings	ap View Geography	Funds at Audit ( FEMA Component (An) Grant Type
Arr the Below Ust b Finding Count Repeat Finding 2 cFR 200.328 2 cFR 200.333 2 cFR 200.313 2 cFR 200.313 2 cFR 200.313 2 cFR 200.313 2 cFR 200.313 2 cFR 200.313 2 cFR 200.319 2 cFR 200.323 5 stafford Act Section 312	by	Control Audit     V Oli G Audit     V Oli G Regiona     Control V Oli G Regiona     Single Audit     Control     Single Audit     Single Audit     Single Single Audit     Single Single Single     Single Single Single     Single Single Single     Single Si	Audit Audit Apply 25 25 289 207 162 151 162 165 165 165 165 165 165 165 165 165 165	2 3 4 5 6	Map View Geogr	FEMA Component (AII) aphy Grant Type	re Control Point Control Point Control Point Control C	tential Monetary Fil w lings by County Section Description Monitoring and Reporting Performance Equipment	Au Au Recur 1 6 5	Mit Type Nit) PMB Finding Findin 5216,235,488 575	saster Relief Audir Hel Repeat Finding F 1 2 3 4	t Findings	ap View Geography	Funds at Audit ( FEMA Component (An) Grant Type
art the Below Ust b           Floding Count           Repeat Findi           2 cFR 200.328           2 cFR 200.313           2 cFR 200.314           2 cFR 200.315           2 cFR 200.323           stafford Act Section           312	by	Image: Control of Co	Audit Audit Apply 1 Apply 25 269 207 162 151 166 148	2 3 4 5 6	Map View Geogr	PEMA Component	re Sort the Below List Finding Count Repeat Find Section 2 CFR 200 313	tential Monetary Fin	Au Au Recur 1 6 5 1 1 1 1 1 1 1 1 1 1 1 1 1	Image: Non-Section of Control         Disconsistent of Control           Indit Type         Nin           PMB Finding         Finding           Finding         Finding           S216,235,488         575           S0         48	saster Relief Audi Repeat Finding F 1 2 3 4 ngs	t Findings	ap View Geography	Funds at Audit ( FEMA Component (An) Grant Type
ort the Below Ust b           Finding Count           Repeat Findi           2 cfR 200.328           2 cfR 200.313           2 cfR 200.403           2 cfR 200.403           2 cfR 200.318           2 cfR 200.313           2 cfR 200.314           2 cfR 200.323           Stafford Act Section           312           2 cfR 200.321           Eligibility	section Description     Monitoring and Reporting     Performance     Equipment     General Procurement Standards, 5     General Procurement Standards, 5     Requirements for Pass-Through     S155     Contract Cost And Price     S155	Y OriG Audit	Audit Audit Apply 25 25 26 20 20 20 20 20 20 20 20 20 20 20 20 20	2 3 4 5 6	Map View Geogr	FEMA Component (AII) aphy Grant Type	re Sort the Below List Finding Count Repeat Find Section 2 CFR 200 328 2 CFR 200 313 2 CFR 200.403	tential Monetary Fir y ings by County Section Description Monitoring and Reporting Performance Equipment Factors Affecting Allowabili of Costs General Procurement Stan Requirements for Pass-Thr	Au Au Recur 1 6 5 1 5 3 auth Au Au Au Au Au Au Au Au Au Au	Image: Display state         Display state           Indit Type         Nili           PMB Finding         Finding           \$216,235,488         575           50         48           \$299,247,233         461	saster Relief Audi Repeat Finding F 1 2 3 4 mgs	t Findings	ap View Geography	Funds at Audit ( FEMA Component (An) Grant Type
art the Below List b           Anding Count           Repeat Findin           Beck 200.328           2007 CR 200.313           2007 CR 200.314           2007 CR 200.323           Stafford Act Section           212           2007 CR 200.321           Stafford Act Section           210 Biblility           2007 CR 200.305	section Description R     Monitoring and Reporting     Section Description R     Monitoring and Reporting     Performance     Factors Affacting Allowability s     of Costs     General Procurement Standards 5     Bequirements for Pass-Through s     Entitias     Competition S     Contract Cost And Price 5     Subjection of Benefits (42105 5     Contracting With Small And     Minority Businesses, Women's, 4     Eligibility (ENA Public     Assistance Guide) 4	X Olf Audit     Y Olf G Audit     Y Olf G Regiona     Y Olf G Regiona     Y Single Audit     Connel     So     So     \$0     \$103,542,199     \$931,269,995     \$262,323,930     \$858,217,122     \$743,205,407     \$249,452,734     \$845,522,532     #################################	Audit Apply 3837 255 369 269 269 207 162 2151 86 148 140 139	2 3 4 5 6	Map View Geogr	PEMA Component	re Sort the Below List Finding Count Repeat Find 2 CFR 200 328 2 CFR 200 313 2 CFR 200 403 2 CFR 200 318 2 CFR 200 331	tential Monetary Fin	Au Au Recur 1 6 5 1 1 1 1 1 1 1 1 1 1 1 1 1	Image: Displaying state         Displaying state           with Type         Nith           PMB Finding         Finding           \$216,235,488         575           \$0         48           \$229,247,233         461           \$926,593,288         325           \$282,323,930         248	saster Relief Audi Repeat Finding F 1 2 3 4 mgs	t Findings	Status of ap View Sounty • ap View Geography All)	Funds at Audit ( FEMA Component (AII) Grant Type Any Type
Section         Finding Count           Repeat Finding         Section           3         2 CFR 200.328           2 CFR 200.313         2           2 CFR 200.314         2           2 CFR 200.321         2           2 CFR 200.323         Stafford Act Section 312           2 CFR 200.321         Eligibility           2 CFR 200.305         Stafford Act Section 312	section Description R     Monitoring and Reporting     Section Description R     Monitoring and Reporting     Performance     Factors Affacting Allowability s     of Costs     General Procurement Standards 5     Bequirements for Pass-Through s     Entitias     Competition S     Contract Cost And Price 5     Subjection of Benefits (42105 5     Contracting With Small And     Minority Businesses, Women's, 4     Eligibility (ENA Public     Assistance Guide) 4	Y OriG Audit	Audit Apply 3837 255 369 269 269 207 162 2151 86 148 140 139	2 3 4 5 6	Map View Geogr	PEMA Component	re Sort the Below List Finding Count Repeat Find 2 CFR 200 313 2 CFR 200 313 2 CFR 200 318 2 CFR 200 318 2 CFR 200 319	tential Monetary Fit	Au Au Au Recur 1 6 5 4 5 5 5	Image: Displaying state         Displaying state           Idit Type         Hilp           PMB Finding         Finding           S216,235,488         575           50         48           S229,247,233         461           S926,593,288         325           S282,323,930         248           S853,540,415         161	saster Relief Audi Repeat Finding F 1 2 3 4 mgs	t Findings	ap View Geography	Funds at Audit ( FEMA Component (AII) Grant Type Any Type
art the Below List b         Finding Count         Repeat Finding         Section       F         2 cFR 200.328         2 cFR 200.313         2 cFR 200.314         2 cFR 200.319         2 cFR 200.323         Stafford Act Section         2 cFR 200.321         Eligibility         2 cFR 200.305	section Description R     Monitoring and Reporting     Section Description R     Monitoring and Reporting     Performance     Factors Affacting Allowability s     of Costs     General Procurement Standards 5     Bequirements for Pass-Through s     Entitias     Competition S     Contract Cost And Price 5     Subjection of Benefits (42105 5     Contracting With Small And     Minority Businesses, Women's, 4     Eligibility (ENA Public     Assistance Guide) 4	X Olf Audit     Y Olf G Audit     Y Olf G Regiona     Y Olf G Regiona     Y Single Audit     Connel     So     So     \$0     \$103,542,199     \$931,269,995     \$262,323,930     \$858,217,122     \$743,205,407     \$249,452,734     \$845,522,532     #################################	Audit Apply 3837 255 369 269 269 207 162 2151 86 148 140 139	2 3 4 5 6	Map View Geogr	PEMA Component	re Sort the Below List Finding Count Repeat Find 2 CFR 200 313 2 CFR 200 313 2 CFR 200 318 2 CFR 200 318 2 CFR 200 319 2 CFR 200 323	tential Monetary Fit	Au - (2) - (2)	Image: Displaying state         Displaying state           with Type         Nith           PMB Finding         Finding           \$216,235,488         575           \$0         48           \$229,247,233         461           \$926,593,288         325           \$282,323,930         248	saster Relief Audi Repeat Finding F 1 2 3 4 mgs	t Findings	Status of ap View Sounty • ap View Geography All)	Funds at Audit ( FEMA Component (AII) Grant Type Any Type
Sort the Below List b	by	Image: Constraint of the second se	Audit Apply 3837 255 369 269 269 207 162 2151 86 148 140 139	2 3 4 5 6	Map View Geogr	PEMA Component	re Sort the Below List Finding Count Repeat Find 2 CFR 200 313 2 CFR 200 313 2 CFR 200 318 2 CFR 200 318 2 CFR 200 319	tential Monetary Fit	Au - (2) - (2)	Image: Displaying state         Displaying state           Idit Type         Hilp           PMB Finding         Finding           S216,235,488         575           50         48           S229,247,233         461           S926,593,288         325           S282,323,930         248           S853,540,415         161	saster Relief Audi Repeat Finding F 1 2 3 4 mgs	t Findings	Status of ap View Sounty • ap View Geography All)	Funds at Audit ( FEMA Component (AII) Grant Type Any Type
Sort the Below List b Finding Count Repeat Findi Section F 2 CFR 200.328 2 CFR 200.313 2 CFR 200.313 2 CFR 200.313 2 CFR 200.313 2 CFR 200.313 2 CFR 200.323 5tafford Act Section 312 2 CFR 200.321 Eligibility 2 CFR 200.305	by	Image: Constraint of the second se	Audit Apply 3837 255 369 269 269 207 162 2151 86 148 140 139	2 3 4 5 6	Map View Geogr	PEMA Component	re Sort the Below List Finding Count Repeat Find 2 CFR 200 328 2 CFR 200 313 2 CFR 200 403 2 CFR 200 403 2 CFR 200 311 2 CFR 200 331 2 CFR 200 331 2 CFR 200 331 2 CFR 200 331 3 Stafford Act Sectio	tential Monetary Fit	Au - (2) - (2)	Image: Dist of the second se	saster Relief Audi Repeat Finding F 1 2 3 4 mgs	t Findings	Status of ap View Sounty • ap View Geography All)	Funds at Audit ( FEMA Component (AII) Grant Type Any Type
Sort the Below List b Finding Count Repeat Findin Section F 2 CFR 200.328 2 CFR 200.313 2 CFR 200.313 2 CFR 200.313 2 CFR 200.313 2 CFR 200.313 2 CFR 200.321 2 CFR 200.323 Stafford Act Section 312 2 CFR 200.321 Eligibility 2 CFR 200.305	section Description R     Monitoring and Reporting     Section Description R     Monitoring and Reporting     Performance     Factors Affacting Allowability s     of Costs     General Procurement Standards 5     Bequirements for Pass-Through s     Entitias     Competition S     Contract Cost And Price 5     Subjection of Benefits (42105 5     Contracting With Small And     Minority Businesses, Women's, 4     Eligibility (ENA Public     Assistance Guide) 4	Image: Constraint of the second se	Audit Apply 3837 255 369 269 269 207 162 2151 86 148 140 139	2 3 4 5 6	Map View Geogr	PEMA Component	re Sort the Below List Finding Count Repeat Find 2 CFR 200 328 2 CFR 200 313 2 CFR 200 403 2 CFR 200 403 2 CFR 200 311 2 CFR 200 331 2 CFR 200 331 2 CFR 200 331 2 CFR 200 331 3 Stafford Act Sectio	tential Monetary Fit	Au - (2) - (2)	Image: Dist of the second se	saster Relief Audi Repeat Finding F 1 2 3 4 mgs	t Findings	Status of ap View Sounty • ap View Geography All)	Funds at Audit ( FEMA Component (AII) Grant Type Any Type

## Run – What's Next



### **1. Complete Remaining External & Internal Audits**





## Run – Future & Beyond



### 2. Expand to other FEMA "Audit-Like" Inputs

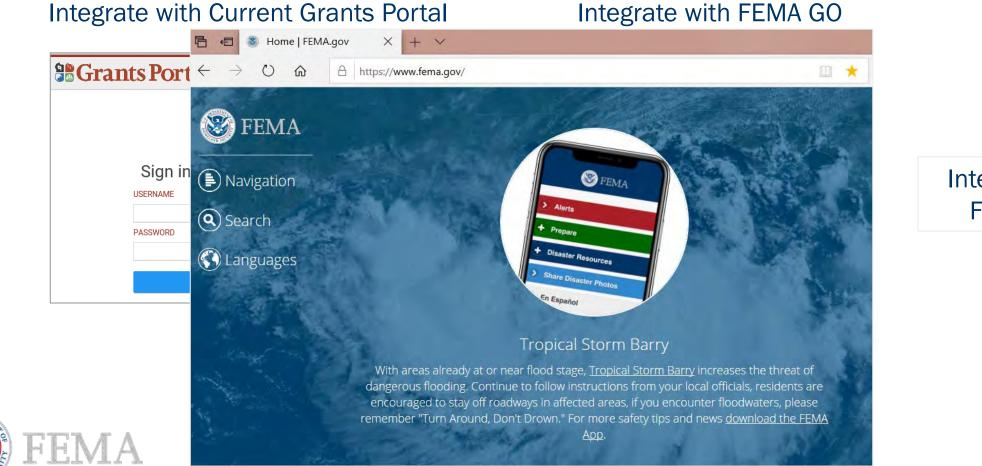




## **Run – Future & Iterative**



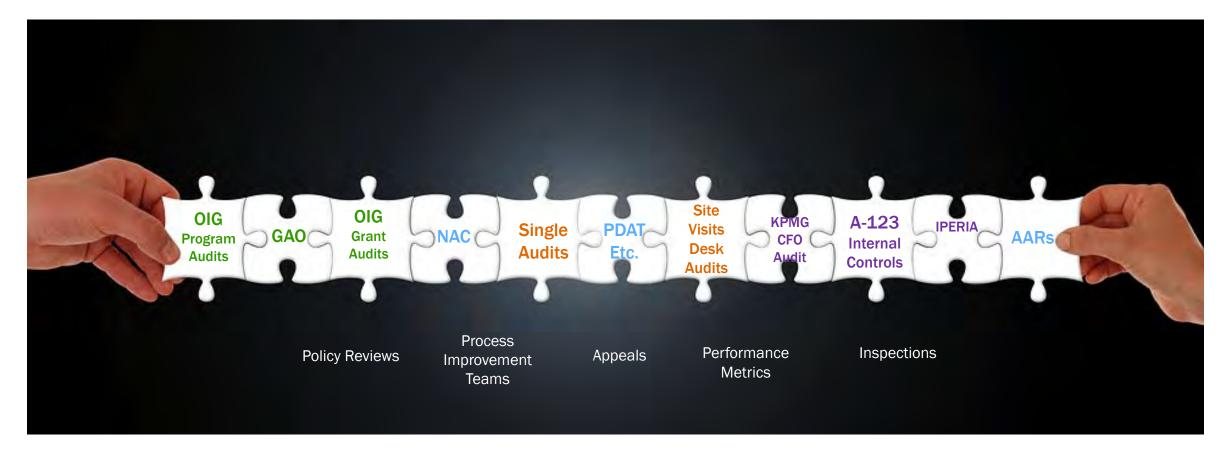
### **3. Extend into Grants Modernization Effort**



Integrate with FEMA.gov

# In Summary: Continuing the Truth Puzzle

#### **Consolidation of all Audit Types into a Single Source of Truth**







PRESIDENT'S MANAGEMENT

AGENDA

Maximize the value of grant funding by applying a risk-based, data driven framework that balances compliance requirements with demonstrating successful results for the American taxpayer.

**GOAL STATEMENT** 





#### **Grants CAP Goal Strategies**

Hold recipients accountable for good performance practices that support achievement of program goals and objectives; & streamline burdensome compliance requirements for those that demonstrate results.



## Achieve Goals and Objectives



PRESIDENT'S

MANAGEMENT

#### **Standardize Business**

#### **Processes & Data**

Standardize grants management business processes & identify, operationalize, standardize, & link data.



#### Build Shared IT Infrastructure

Use standard business processes & data to identify opportunities to build shared solutions that reduce burden & improve the user experience.



#### Manage Risk

Leverage data, including data from annual audits, to assess & manage recipient risk.





#### **Instructions:**

Please enter your questions via the chat feature via Adobe Connect; OR

Email them to <u>GrantsTeam@omb.eop.gov</u>

Q&A





PRESIDENT'S

MANAGEMENT

#### JOIN OUR COMMUNITY TODAY!

https://www.performance.gov/CAP/grants/



#### **INNOVATION EXCHANGE SESSION SCHEDULE:**

July 25, 2019 September 26, 2019 October 24, 2019 **Note:** Sessions will not be held in August, November, or December

#### DO YOU HAVE AN INNOVATION YOU WOULD LIKE TO SHARE?

Please email the Grants Team at GrantsTeam@omb.eop.gov

