

We Will Begin Shortly

If you are experiencing technical difficulties with AdobeConnect you can participate via Conference Call: **Number:** (844) 419-4704 **Participant Code:** 805-496-7601



Grants Innovation Exchange Session

Grants Intelligence – Using data to inform decision-making Exploring Homelessness – A National Priority

Merril Oliver Executive Vice President & COO eCivis

September 26, 2019



- Welcome
- The Opportunity Project
- Speaker Introduction
- Innovation Exchange
- Results-Oriented Accountability for Grants Cross Agency Priority Goal
- **Q&A**
- Stay Informed





What is The Opportunity Project?

- The Opportunity Project (TOP) is a process for engaging government, communities, and the technology industry to create digital tools that seek to address the nation's greatest challenges
- The U.S. Census Bureau connects tech developers, local leaders, and non-profits with problem statements on issues and facilitates user-centered tech development sprints to create new digital solutions
- This process helps to:
 - Empower people with technology;
 - Make government data more accessible and user-friendly; and
 - Facilitate cross-sector collaboration to build new digital solutions with open data
- Grant-related TOP Sprint Problem Statements:
 - Increasing Government Accountability by Connecting Federal Spending and Performance Data
 - Improving Access to / and Management of Federal Grants

For more information go to: <u>https://opportunity.census.gov/</u>



Speaker: Merril Oliver, CGMS

Merril is one of the nation's most respected and accomplished grant professionals. She is the Executive Vice President and Chief Operating Officer for eCivis. Prior to joining eCivis, Merril served as the director of the Maryland Governor's Grants Office. Merril was the founding deputy director of the office in 2004, serving in that capacity for 10+ years. Merril spent a year in Puerto Rico, where she developed a centralized federal funds management office for the Governor in 2014. Merril has also served on the US Office of Management and Budget and Association of Government Accountants Intergovernmental Partnership as a Steering Committee Member and co-chaired multiple workgroups for the Partnership. She was president of the National Grants Management Association from 2009-2012 and in 2011, Merril was appointed by the Obama Administration to the Presidential Executive Order Workgroup on Improper Payments. Merril earned a B.S. from Towson University.





Using data to inform decision-making



Meet Alice!

Alice writes grants for California Department of Housing and Community Development

She is *extremely concerned* about the state of homelessness in California



Number of people counted homeless in 2017 across the United States





Alice's Questions

Find and Apply

Which grants help with homelessness?

Fair Share

Where does the funding go right now?

Performance

Have I been a good steward of funds?

How can I better research the problem?

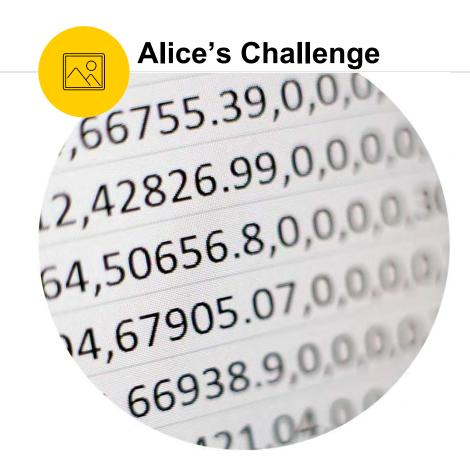
Is my state getting its fair share?

Have my sub-recipients been good stewards of funds?

How can my application stand out?

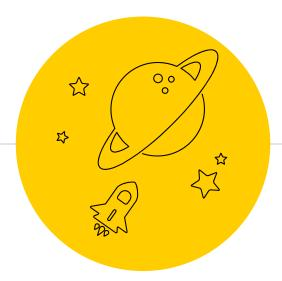
How do I compare?

What are common audit pain points?



Finding and correlating the data is extremely time-consuming and difficult

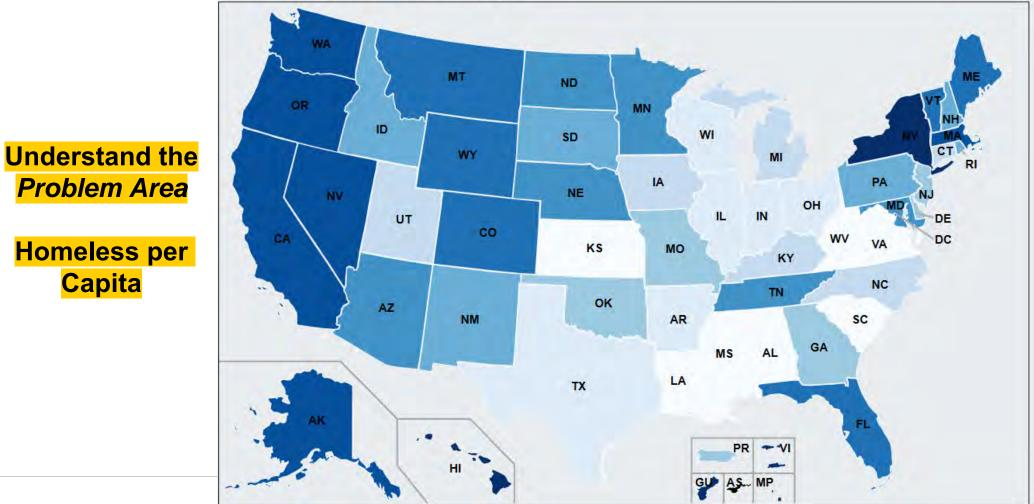
- Difficult websites
- Gigabytes of data
- Dozens of data sources
- Different methodologies



The Solution

Grants Intelligence – Homelessness

https://intel.ecivis.com/homelessness



Homeless per Capita: Low _____

High

Homelessness Map

Federal Programs

The table contains a list of competitive federal programs that, either directly or indirectly, address the homeless or homelessness. Errors or Omissions?

Show 10 + entries Copy Excel PDF Print Search:						
# ↑↓	Source 11	Program Name	ţţ	CFDA Number / Program Details	Grant Opportunities	
1	USDA	School Breakfast Program		10.553	Grants.gov	
2	USDA	National School Lunch Program		10.555	Grants.gov	
3	USDA	Child and Adult Care Food Program		10.558	Grants.gov	
4	USDA	Emergency Food Assistance Program (Food Commodities)		10.569	Grants.gov	
5	HUD	Emergency Solutions Grant Program		14.231	Grants.gov	
6	HUD	Supportive Housing Program		14.235	Not Active	
7	HUD	Shelter Plus Care		14.238	Not Active	
8	HUD	Housing Opportunities for Persons with AIDS		14.241	Grants.gov	
9	HUD	Section 8 Moderate Rehabilitation Single Room Occupancy		14.249	Not Active	
10	HUD	Homeless Management Information Systems Technical Assistance		14.261	Not Active	

Find and Research Sources of Funding

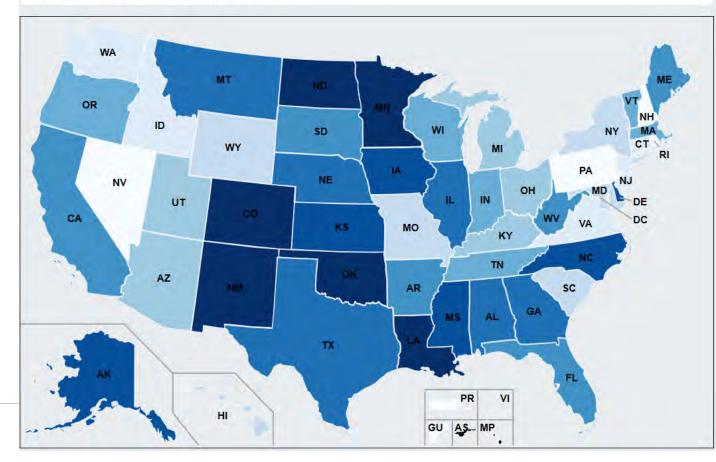
Funding Map

Instructions

For a national view of funding, please select a program in the drop-down below. For state-specific information, click on the state/territory.

Funding per Capita: None Low _____

10.558 - Child and Adult Care Food Program



Follow the Funding Totals and Per Capita

÷

Hial

Compare States

Know if you are getting your fair share

Idaho (ID) 🗘						
Idaho Overview						
2017	2017 Census Population Estimate 1,716,943					
Number of Continuums of Care (CoC) 2						
3 Year Homeless Trend (PIT)						
Year	Total Homeless	Total Homeless per 10K Residents	Homeless per Capita Rank (lower is worse)			
2017	2,037 🔮	11.86 🔮	26 🕜			
2016	2,247 🕜	13.35 🕜	20 🔮			
2015	1,966	11.89	29			

State Comparisons

Iowa (IA)	\$
Iowa Overview	
2017 Census Population Estimate	3,145,711
Number of Continuums of Care (CoC)	3

3 Year Homeless Trend (PIT)						
Year	Total Homeless	Total Homeless per 10K Residents	Homeless per Capita Rank (lower is worse)			
2017	2,756 🔮	8.76 🔮	41 🕜			
2016	3,064 🔮	9.77 🔮	39 🔮			
2015	3,081	9.87	44			

Federal Audit Clearinghouse Data

Сору	v Excel	PDF Print					Search:
# †↓	Audit Year 11	Auditee 11	Material Weakness	Going Concern †	Reportable Condition 11	Low Risk 斗	Material Noncompliance †
1	2015	THE SHOSHONE-BANNOCK TRIBES	No	No	Yes	Yes	No
2	2015	FRIENDS OF CHILDREN AND FAMILIES INC.	No	No	No	Yes	No
3	2015	LEWIS-CLARK EARLY CHILDHOOD PROGRAM INC.	No	No	No	No	No
4	2014	THE SHOSHONE-BANNOCK TRIBES	No	No	No	Yes	No
5	2014	FRIENDS OF CHILDREN AND FAMILIES INC.	No	No	No	Yes	No

Analyze Performance

Determine Audits for yourself and sub-recipients



We'd love your feedback!

We'll use our methodology on additional problem areas:

- Disaster Recovery
- Opioid Crisis
- Etc!



Results-Oriented Accountability for Grants Cross Agency Priority Goal (Grants CAP Goal)

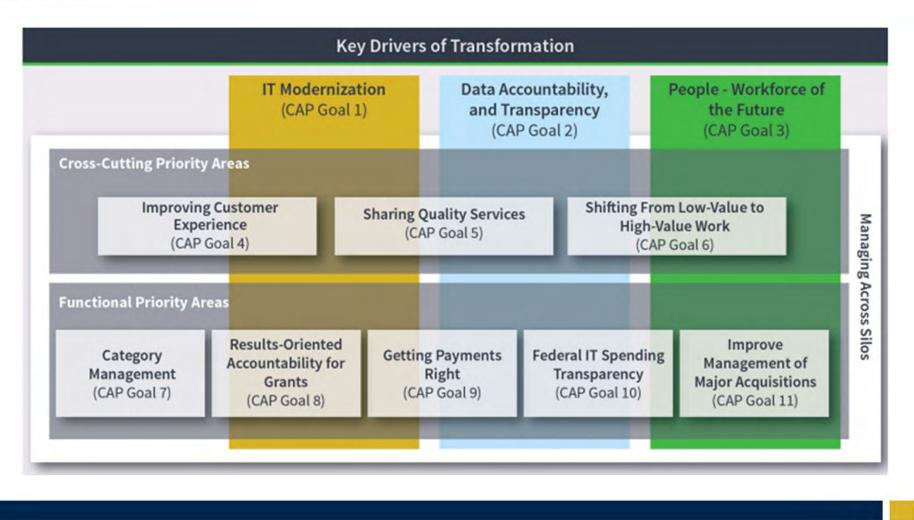
Maximize the value of grant funding by applying a risk-based, data driven framework that balances compliance requirements with demonstrating successful results for the American taxpayer.

GOAL STATEMENT





Cross Agency Priority Goal Environment





Grants CAP Goal Strategies

Hold recipients accountable for good performance practices that support achievement of program goals and objectives; & streamline burdensome compliance requirements for those that demonstrate results.



Achieve Goals and Objectives



Standardize Business Processes & Data

Standardize grants management business processes & identify, operationalize, standardize, & link data.



Build Shared IT Infrastructure

Use standard business processes & data to identify opportunities to build shared solutions that reduce burden & improve the user experience.



Manage Risk

Leverage data, including data from annual audits, to assess & manage recipient risk.



Q&A

Instructions:

Please enter your questions via the chat feature via Adobe Connect; OR

Email them to <u>GrantsTeam@omb.eop.gov</u>





Stay Informed

JOIN OUR COMMUNITY TODAY!

https://www.performance.gov/CAP/grants/



INNOVATION EXCHANGE SESSION SCHEDULE:

October 24, 2019 **Note:** Due to the holidays, sessions will not be held the 4th Thursday of November or December. However, we plan to hold one on an alternate date. Stay tuned!

DO YOU HAVE AN INNOVATION YOU WOULD LIKE TO SHARE?

Please email the Grants Team at <u>GrantsTeam@omb.eop.gov</u>